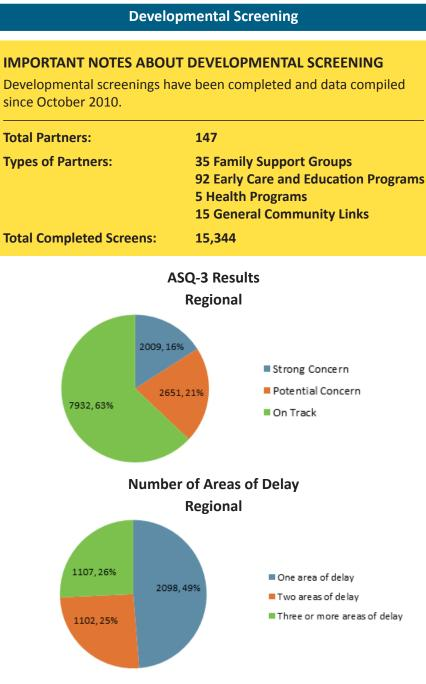
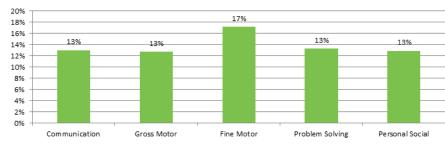
This Early Childhood Profile is produced by Help Me Grow Michigan in partnership with Great Start Collaboratives in Wayne, Oakland and Macomb Counties, funded generously by United Way for Southeastern Michigan



#### Percentage of Delay by Area Regional





Deleted Kide County	Data
Related Kids Count I	Jata
Regional	
Population Ages 0-5	284,943
Number of Births	46,631
Births to Teens (under 20)	4,294
Births to Mothers with No High School Diploma	7,587
Births with Late or No Prenatal Care	2,040
Children Ages 0-5 in Special Education	8,562
Children Age 4 in State Funded Preschool	6,773
Children Ages 0-4 Receiving WIC	109,036
Poverty, Children Ages 0-4	77,686



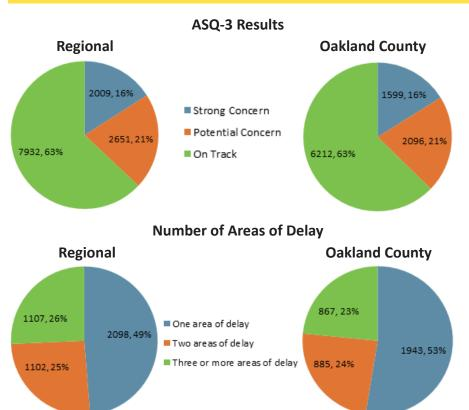
This Early Childhood Profile is produced by Help Me Grow Michigan in partnership with Great Start Collaboratives in Wayne, Oakland and Macomb Counties, funded generously by United Way for Southeastern Michigan

#### **Developmental Screening**

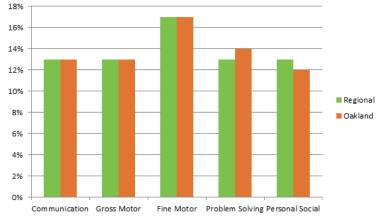
## IMPORTANT NOTES ABOUT DEVELOPMENTAL SCREENING

Developmental screenings have been completed and data compiled since October 2010.

Total Partners:	55
Types of Partners:	9 Family Support Groups
	38 Early Care and Education Programs
	4 Health Programs
	3 General Community Links
Total Completed Screens:	12,262



Percentage of Delay by Area





#### **Related Kids Count Data**

Oakland County		
Population Ages 0-5	83,246	
Number of Births	13,286	
Births to Teens (under 20)	663	
Births to Mothers with No High School Diploma	1,077	
Births with Late or No Prenatal Care	300	
Children Ages 0-5 in Special Education	2,319	
Children Age 4 in State Funded Preschool	1,243	
Children Ages 0-4 Receiving WIC	20,200	
Poverty, Children Ages 0-4	12,746	



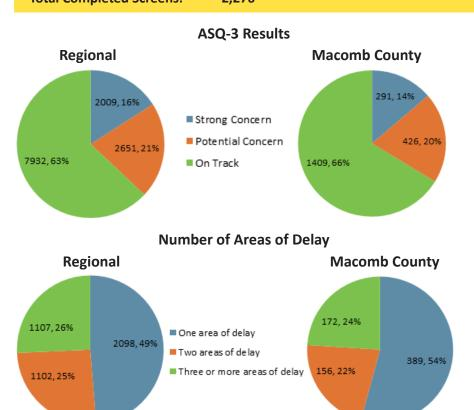
This Early Childhood Profile is produced by Help Me Grow Michigan in partnership with Great Start Collaboratives in Wayne, Oakland and Macomb Counties, funded generously by United Way for Southeastern Michigan

#### **Developmental Screening**

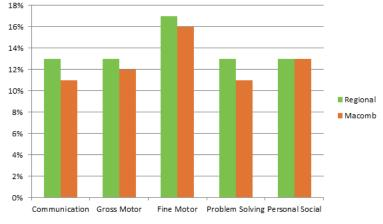
### IMPORTANT NOTES ABOUT DEVELOPMENTAL SCREENING

Developmental screenings have been completed and data compiled since October 2011.

Total Partners:	35
Types of Partners:	8 Family Support Groups
	25 Early Care and Education Programs
	1 Health Program
	1 General Community Link
Total Completed Screens:	2,276



Percentage of Delay by Area





## Related Kids Count Data

\_

Macomb County		
59,055		
9,154		
535		
928		
238		
2,531		
869		
18,757		
11,772		



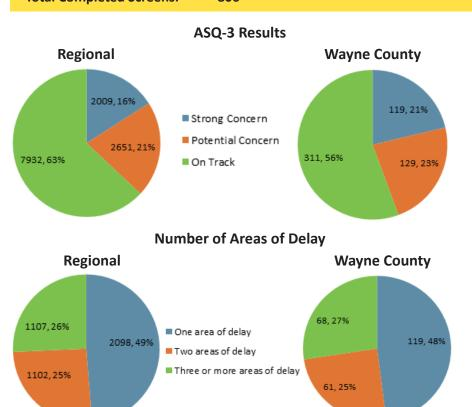
This Early Childhood Profile is produced by Help Me Grow Michigan in partnership with Great Start Collaboratives in Wayne, Oakland and Macomb Counties, funded generously by United Way for Southeastern Michigan

### **Developmental Screening**

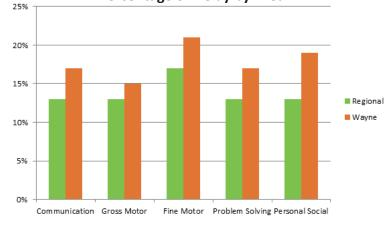
## IMPORTANT NOTES ABOUT DEVELOPMENTAL SCREENING

Developmental screenings have been completed and data compiled since June 2012.

Total Partners:	57
Types of Partners:	18 Family Support Groups
	29 Early Care and Education Programs
	1 Health Program
	11 General Community Links
Total Completed Screens:	806



Percentage of Delay by Area





#### **Related Kids Count Data**

Wayne County	
Population Ages 0-5	142,642
Number of Births	24,191
Births to Teens (under 20)	3,096
Births to Mothers with No High School Diploma	5,582
Births with Late or No Prenatal Care	1,502
Children Ages 0-5 in Special Education	3,712
Children Age 4 in State Funded Preschool	4,661
Children Ages 0-4 Receiving WIC	70,079
Poverty, Children Ages 0-4	53,168

